# **LA45 / SMLA45**



# Cascadable Amplifier 1000 to 4000 MHz

Rev. V2

#### **Features**

- SYMMETRICAL CLIPPING: GOOD EVEN-ORDER SUPPRESSION
- MEDIUM OUTPUT LEVEL: +14.0 dBm (TYP.)
- MEDIUM GAIN: 11.5 dB (TYP.)
- WIDE BANDWIDTH: 0.8-4.2 GHz (TYP.)

#### **Description**

The LA45 limiting amplifier is a discrete hybrid design, which uses thin film manufacturing processes for accurate performance and high reliability.


This design uses a Schottky diode limiter circuit at the input, and a two-stage GaAs FET feedback amplifier at the output. Both TO-8 and Surface Mount packages are hermetically sealed, and MIL-STD-883 environmental screening is available.

#### **Ordering Information**

Part Number	Package	
LA45	TO-8	
SMLA45	Surface Mount	
MALI-008742-0CLA45	SMA Connectorized **	

#### $\ensuremath{^{**}}$ The connectorized version is not RoHs compliant.

#### **Product Image**



### Electrical Specifications: $Z_0 = 50\Omega$ , $V_{CC} = +15 V_{DC}$

Parameter	Units	Typical	Gua	aranteed
Parameter	Ullits	25°C	0° to 50°C	-54º to +85ºC*
Frequency	MHz	800-4200	1000-4000	1000-4000
Small Signal Gain (min)	dB	11.5	10.0	9.0
Gain Flatness (max)	dB	±0.6	±0.8	±1.0
Noise Figure (max)	dB	8.0	9.5	10.0
Power Output @ 1 dB comp. (max)	dBm	+14.0	+12.5	+11.5
Output Limiting Level (max) Pin = +17 dBm	dBm	+15.5	+17.0	+17.5
IP3/IP2	dBm	+24.0/+46.0		
Second Order Harmonic IP	dBm	+50.0		
VSWR Input / Output (max)		1.7:1 / 1.6:1	2.1:1 / 2.0:1	2.2:1 / 2.1:1
DC Current @ 15 Volts (max)	mA	110	115	120

#### **Absolute Maximum Ratings**

Parameter	Absolute Maximum	
Storage Temperature	-62°C to +125°C	
Case Temperature	85°C	
DC Voltage	+16 V	
Continuous Input Power	+17 dBm	
Short Term Input power (1 minute max.)	100 mW	
"S" Series Burn-In Temperature (case)	85°C	

#### Thermal Data: $V_{CC} = +15 V_{DC}$

Parameter	Rating
Thermal Resistance $\theta_{jc}$	108.9°C/W
Transistor Power Dissipation P <sub>d</sub>	0.476 W
Junction Temperature Rise Above Case T <sub>jc</sub>	52°C

<sup>\*</sup> Over temperature performance limits for part number CLA45, guaranteed from 0°C to +50°C only.

<sup>•</sup> North America Tel: 800.366.2266 • Europe Tel: +353.21.244.6400

<sup>•</sup> India Tel: +91.80.4155721 • China Tel: +86.21.2407.1588

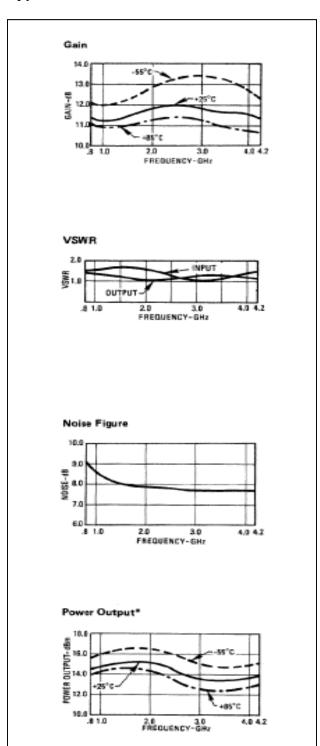
Visit www.macomtech.com for additional data sheets and product information.

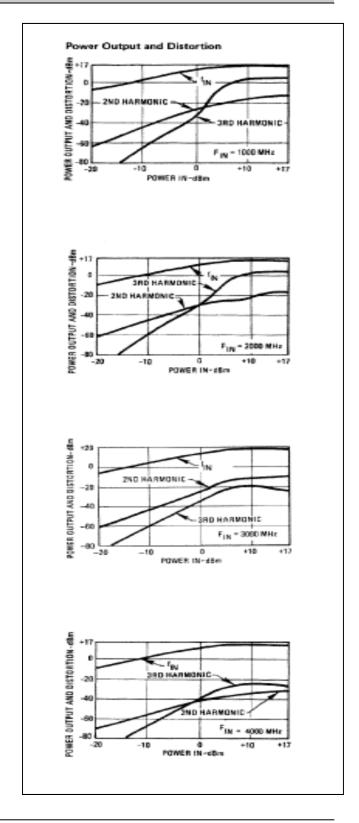


Cascadable Amplifier 1000 to 4000 MHz

Rev. V2

#### Typical Performance Curves at +25°C





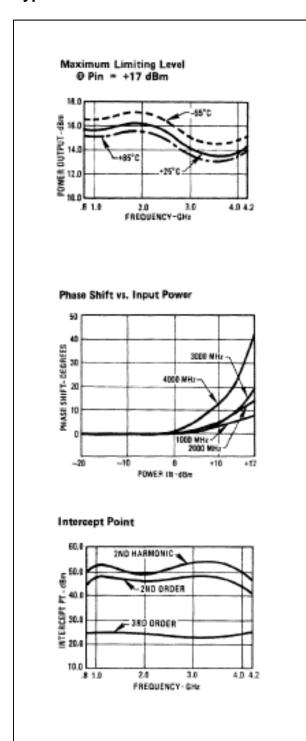
• China Tel: +86.21.2407.1588 • India Tel: +91.80.4155721 Visit www.macomtech.com for additional data sheets and product information.



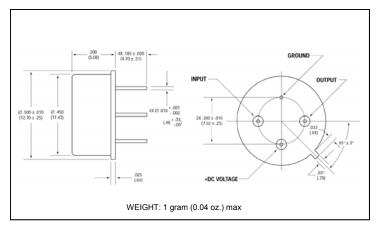
Cascadable Amplifier 1000 to 4000 MHz

Rev. V2

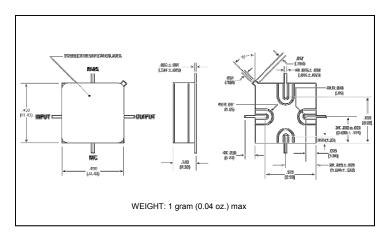
#### Typical Performance Curves at +25°C



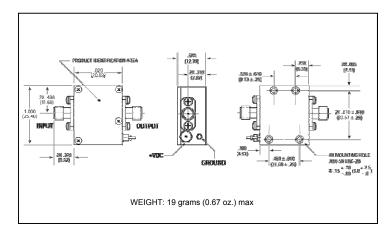
## Outline Drawing: TO-8 \*



#### Outline Drawing: Surface Mount \*



#### Outline Drawing: SMA Connectorized \*



\* Dimensions are inches (millimeters) ±0.015 (0.38) unless otherwise specified.

- India Tel: +91.80.4155721
- China Tel: +86.21.2407.1588 Visit www.macomtech.com for additional data sheets and product information.